# Hazards of Plastics

Satish Sinha

Toxics Link New Delhi



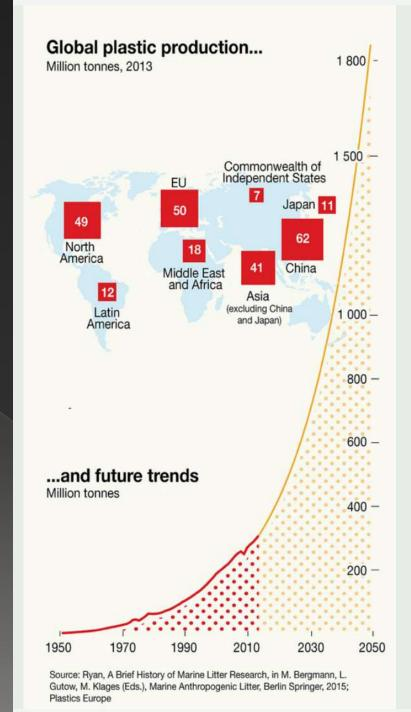
#### **Toxics Link**



- Not for profit, non governmental organisation
- Environmental -health issues relating to toxics, chemicals and waste for over 20 years
- Hazardous, bio medical, municipal waste, plastic waste, ewaste, food safety and chemicals management
- International networks IPEN, ZMWG etc.

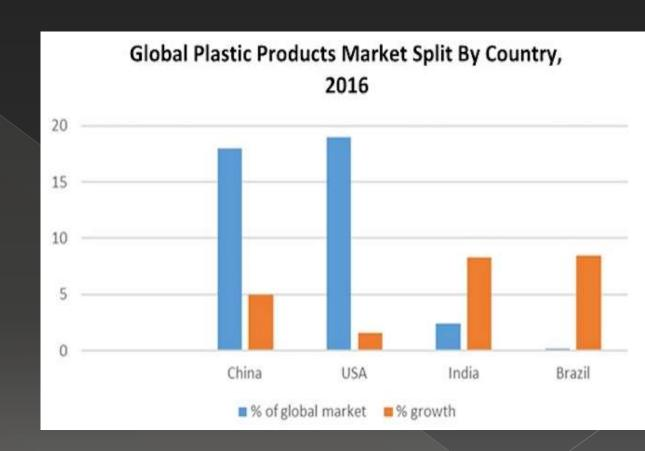
# **Plastics** - the most wide spread material

- Synthetic or semisynthetic polymerized products
- Hydrocarbon compound, petroleum derived product from fossil feedstock
- Durable, low density, lightweight, corrosion resistant, inexpensive and water and shock resistant



### The ever increasing Plastic Economy

- The global plastic product market is growing @ 3% /year
- 2016: worth \$1.06 trillion
- 2020: worth \$1.175 trillion(expected)



India's growth of Plastic market is higher than its GDP (7%)



ce: Busniness Research Co, 2017 Source: Statista & WEF

#### Plastic: the case in India

Plastic consumption in India: 12.8 million ton/year

TOP PLASTIC WASTE GENERATORS IN INDIA India THAT'S **EQUAL TO** produces over 500000 469098 t/a 450000 400000 **Eiffel Towers** 350000 OR lion tonnes 300000 269295 t/a 250000 of plastic waste 200000 every year 130777 t/a 129600 t/a 128480 t/a 150000 Titanics 100000 50000 **DELHI PRODUCES 40% MORE** Maharashtra Gujarat Uttar Pradesh Karnataka PLASTIC WASTE THAN MUMBAI Source: CPCB Plastic Waste Management Report 2015-16 Plastic Waste Per Day in 2010-11 (in tonnes) INDIA'S PLASTIC CONSUMPTION IS A TENTH OF US'S Per Capita Plastic Consumption in 2014-2015 (in kg) US Europe China Brazil India

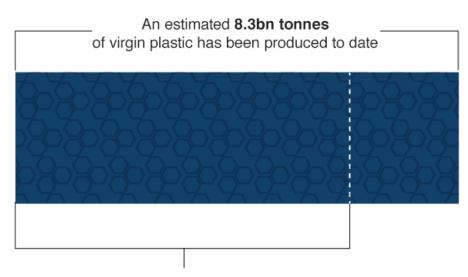
Global Average: 28

Source: CPCB

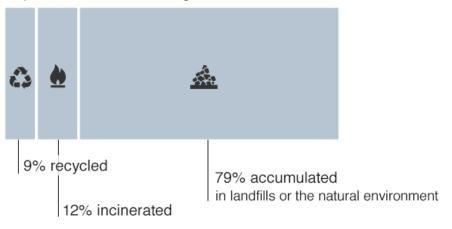
#### Where are we?

- Only 9% recycled,
   everything else is
   going to air, water or
   soil
- Plastic waste: mostly unmanaged, some not manageable and ever increasing

#### How much plastic is there?



As of 2015, approximately **6.3bn tonnes** of plastic waste had been generated



If current production and waste management trends continue, roughly **12bn tonnes** of plastic waste will be in landfills or the natural environment by 2050.

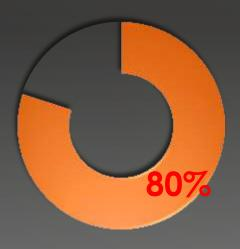


# SDG sets target for....



- SDG 14: Life below water
- By 2025, prevent and significantly reduce marine pollution of all kinds, in particular from land-based activities, including marine debris...

#### Where are we?



800

Species affected by marine debris



Sea turtles



45%

Sea birds

Marine mammals

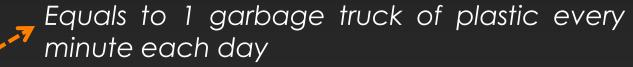
Of all their population is suffering for marine plastic pollution

Of all ocean litter is plastic

Source: Ocean Conference, UN, 2017

#### Plastics in the Oceans

More than 8 million tons of Plastic are dumped in the oceans every year



- → 70-80% is from land based source
  - 🌂 Total 100 million tons of plastic!

1 in 3 marine mammal species found entangled in marine litter

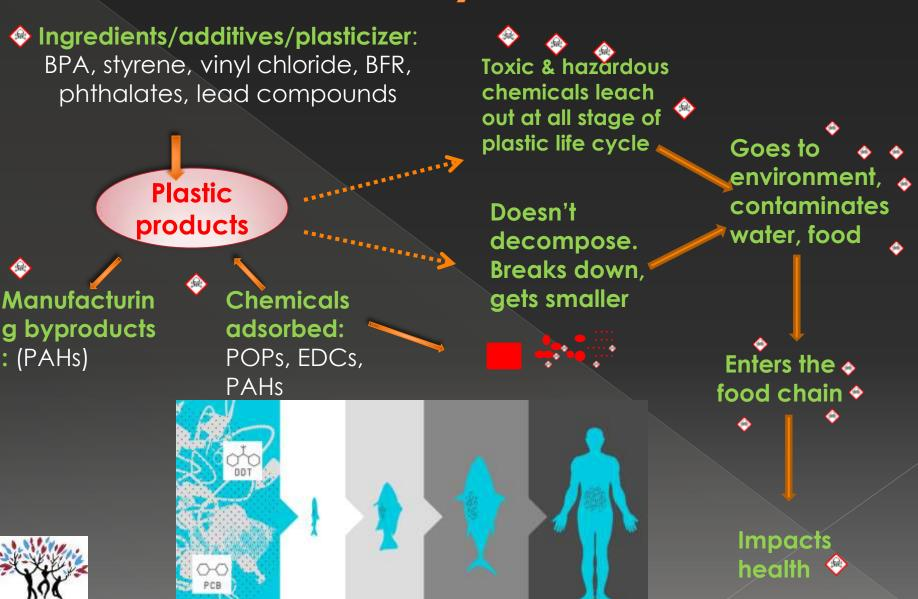
- 100,000 marine mammals and 1 million sea birds die per year due to entanglement and ingestion of marine debris
  - Over 90% of all seabirds have plastic in their stomachs

Reduces marine productivity & services

Economic loss from marine debris in the APEC region in fishing, shipping, and tourism industries estimated at US\$1.265 billion annually



## **Plastic Toxicity**



#### Impacts of the Plastic Toxins!

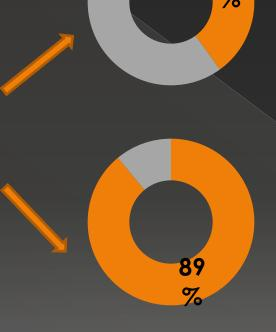
- Phthalates: estrogenic compound, disrupt endocrine function & reproductive systems, acute & chronically toxic to aquatic microbes, algae, fish, invertebrate
- BFRs: considered the most hazardous, neurotoxic effect, alter thyroid hormone function
- BPA: endocrine disruptor, neuro-, reproductive & developmental toxicity, cancer risk (breast, prostate, etc.)
- Styrene & vinyl chloride: carcinogenic, mutagenic
- Solvents, initiators, catalysts used are toxics, can be flammable, cause respiratory & skin problems



### Hazards of Single Use Plastics

40

Designed
to be used
only once
before they
are
disposed of
or
recycled



Of all plastic produced / year

Of all marine macro-plastics

#### These plastics:

- Break up, not break down permanent pollution
- Mostly down recycled or landfilled
- 'ESCAPE' &become'accidental litter'
- End up in waterways and the ocean
- Transfer to the food chain carrying pollutants

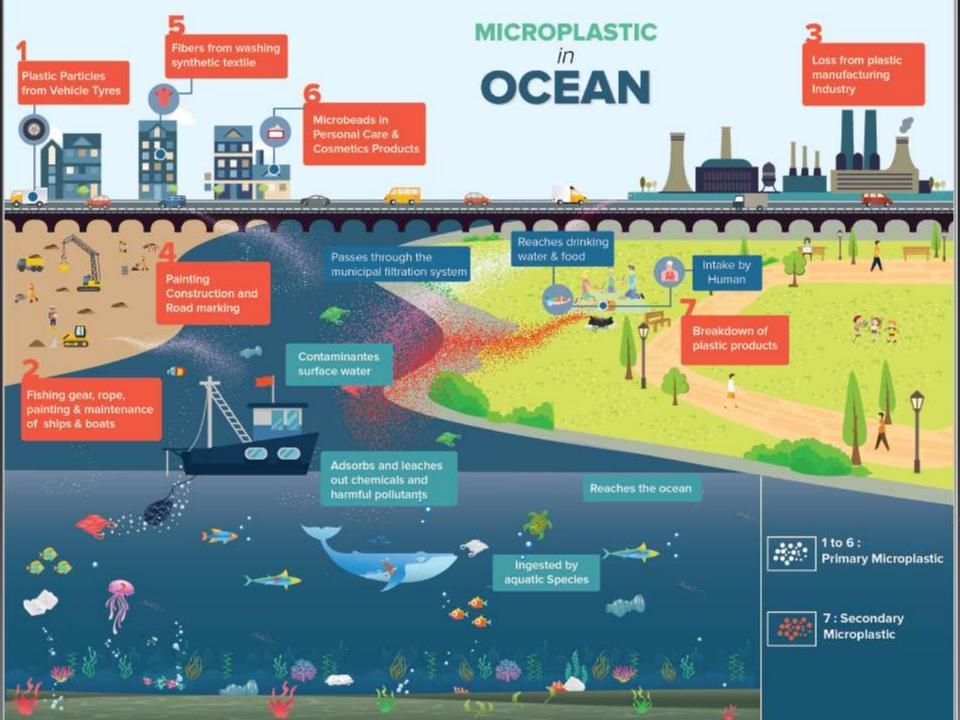




# Microplastics

- synthetic or semi-synthetic, solid, water insoluble, high polymer plastic particles of a size range below 5mm.
- Used both as a raw material for a number of products and produced from degradation of any plastic product
- Small size allows them to pass through wastewater treatment plants and reach the oceans through surface water bodies and rivers
- Microplastics are non-biodegradable and persistent in marine and freshwater





#### Recent Studies on Microplastic - India

#### Tap Water

- 17 tap water samples were collected from Delhi NCR
- **82** % (14 samples) were found positive for microscopic plastic fibers

#### Packaged Drinking Water

- Tested 259 individual bottles from 27 different lots across 11 brands, Purchased from 19 locations in 9 countries
- 93% of bottled water showed some sign of microplastic contamination

#### Cosmetics

- Tested rinse-off and leave-on cosmetic products
- 28% of all the tested products contain microplastics.
- 38% of the rinse-off products are detected with microplastics (include international)
- $^{ullet}$  50% of the face wash products and 67% of the facial scrubs are found to contain microplastics
- Predominating microplastics detected in the product samples is newerbylene.

#### Plastic waste: the way forward

#### Recommended

- Research new data and Policy design
- Global action
- EPR
- Reduce single use plastics
- Recycling Infrastructure
- Use of alternative materials

